





The iXblue MXIQ-LN-30 is a wide bandwidth, low insertion loss Dual Parallel Mach-Zehnder Modulator. iXblue proprietary "Magic Junction" (patent n° US2008193077) confers it an unmatched low insertion loss, and its X-cut design guarantees high stability and zero chirp in a wide range of operational conditions.

The iXblue MXIQ-LN-30 modulator is a key device dedicated to complex modulation scheme such as QPSK, QAM and OFDM up to 56 Gbaud.

#### **FEATURES**

- · Wide bandwidth
- X-cut for high stability
- · Low insertion loss

#### **APPLICATIONS**

QPSK, QAM, OFDM

#### **RELATED EQUIPMENTS**

- Analog driver DR-AN-HO
- MBC-IQ Automatic Bias Controller
- ModBox-IQ

## MXIQ-LN-30 Performance Highlights

Parameter	Min	Тур	Max	Unit
Operating wavelength	1530	1550	1580	nm
Insertion loss	-	5	7	dB
Electro-optical bandwidth	25	30	-	GHz

Specifications given at 25 °C, 1550 nm



# **M**ODULATOR

#### **Electrical Characteristics**

Parameter	Symbol	Condition	Min	Тур	Max	Unit
Electro-optic bandwidth	S <sub>21</sub>	RF electrodes, from 2 GHz	25	30	-	GHz
Ripple S <sub>21</sub>	$\Delta S_{_{21}}$	RF electrodes	-	0.5	1	dB
Electrical return loss	S <sub>11</sub>	RF electrodes, 0 - 25 GHz	-	-12	-10	dB
Vπ RF @50 kHz	VπRF <sub>50 kHz</sub>	RF <sub>1</sub> & RF <sub>2</sub> electrodes	-	5.5	7	V
$V\pi DC_{1,2}$ electrodes	VπDC <sub>1, 2</sub>	DC <sub>1</sub> & DC <sub>2</sub> electrodes	-	7	7.5	V
$V\pi$ DC <sub>3</sub> electrodes	VπDC <sub>3</sub>	DC <sub>3</sub> electrodes	-	9	12	V
Impedance matching	Z <sub>in-RF</sub>	-	-	50	-	Ω
DC input impedance	Z <sub>in-DC</sub>	-	1	-	-	ΜΩ

## **Optical Characteristics**

Parameter	Symbol	Condition	Min	Тур		Unit
Crystal	-	-	Lithium Niobate X-Cut Y-Prop			
Operating wavelength	λ	-	1530	1550	1580	nm
Insertion loss	IL	Without connectors	-	5	7	dB
Optical return loss	ORL	-	-40	-45	-40	dB
Chirp	α	-	-0.1	0	-0.1	-

All specifications given at 25°C, 1550 nm, unless differently specified

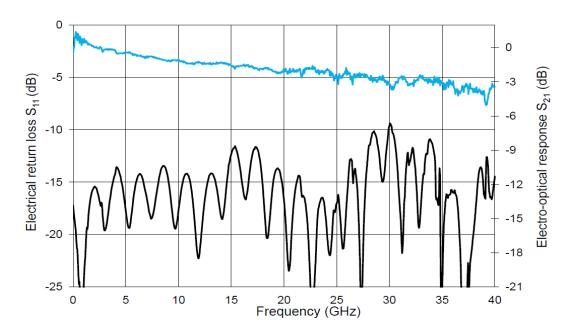
## **Absolute Maximum Ratings**

Stresses in excess of the absolute maximum ratings can cause permanent damage to the device. These are absolute stress ratings only. Functional operation of the device is not implied at these or any other conditions in excess of those given in the operational sections of the data sheet. Exposure to absolute maximum ratings for extended periods can adversely affect device reliability.

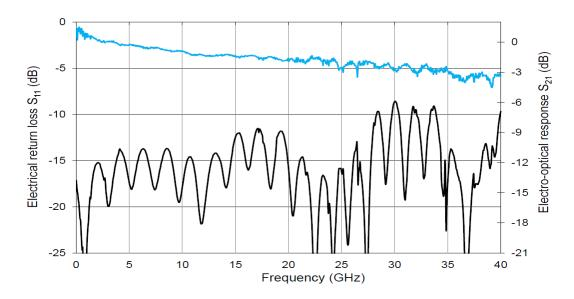
Parameter	Symbol	Min	Max	Unit
RF input power	EP <sub>in</sub>	-	28	dBm
Bias voltage	V <sub>bias</sub>	-20	+20	V
Optical input power	OP <sub>in</sub>	-	20	dBm
Operating temperature	ОТ	0	+70	°C
Storage temperature	ST	-40	+85	°C



Typical Curve  $S_{21} \& S_{11}$  from  $RF_1$  Electrode



Typical Curve  $S_{21} \& S_{11}$  from  $RF_2$  Electrode

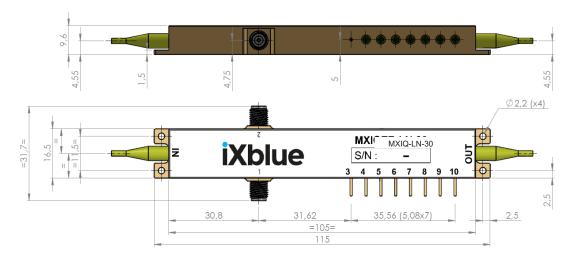




## **M**ODULATOR

# Mechanical Diagram and Pinout

All measurements in mm



Port	Function	Note	
IN / OUT	Optical input port / Optical output port	Polarization maintaining 1550 nm Corning PM 15-U25D length: 1.5 meter, buffer diameter: 900 μm	
1/2	RF <sub>1</sub> input port / RF <sub>2</sub> input port	Female K (SMA compatible)	
3	Ground	Pin feed through diameter 1.0 mm	
4/5/6	DC <sub>2</sub> /DC <sub>1</sub> /DC <sub>3</sub>	Pin feed through diameter 1.0 mm	
7/8	Photodiode 1 anode / cathode	Pin feed through diameter 1.0 mm	
9/10	Photodiode 2 cathode / anode	Pin feed through diameter 1.0 mm	

#### Ordering information

## MXIQ-LN-30-PD-Y-Z-AB-CD

Y = Input fiber: P Polarisation maintening

Z = Input fiber: P Polarisation maintening S Standard single mode AB = Output connector: 00 bare fiber FA FC/APC FC FC/SPC CD = Output connector: 00 bare fiber FA FC/APC FC FC/SPC

#### About us

iXblue Photonics produces specialty optical fibers and Bragg gratings based fiber optics components and provides optical modulation solutions based on the company lithium niobate (LiNbO<sub>3</sub>) modulators and RF electronic modules.

iXblue Photonics serves a wide range of industries: sensing and instruments, defense, telecommunications, space and fiber lasers as well as research laboratories all over the world.

3, rue Sophie Germain 25 000 Besançon - FRANCE Tel.: +33 (0)1 30 08 87 43 Ixblue reserves the right to change, at any time and without notice, the specifications, design, function or form of its products described herein. All statements, specification, technical information related to the products herein are given in good faith and based upon information believed to be reliable and accurate at the moment of printing. However the accuracy and completeness thereof is not guaranteed. No liability is assumed for any inaccuracies and as a result of use of the products. The user must validate all parameters for each application before use and he assumes all risks in connection with the use of the products